NEUBERGER BERMAN

NB Private Equity Partners

6 October 2010

Institute for Private Investors Fall Forum – New York, NY

John Buser, Global Head of Private Equity Fund of Funds

Overview of Neuberger Berman

Independent, global investment management firm

- ◆ ~\$170 billion in total assets under management
- ◆ Debt-free capital structure

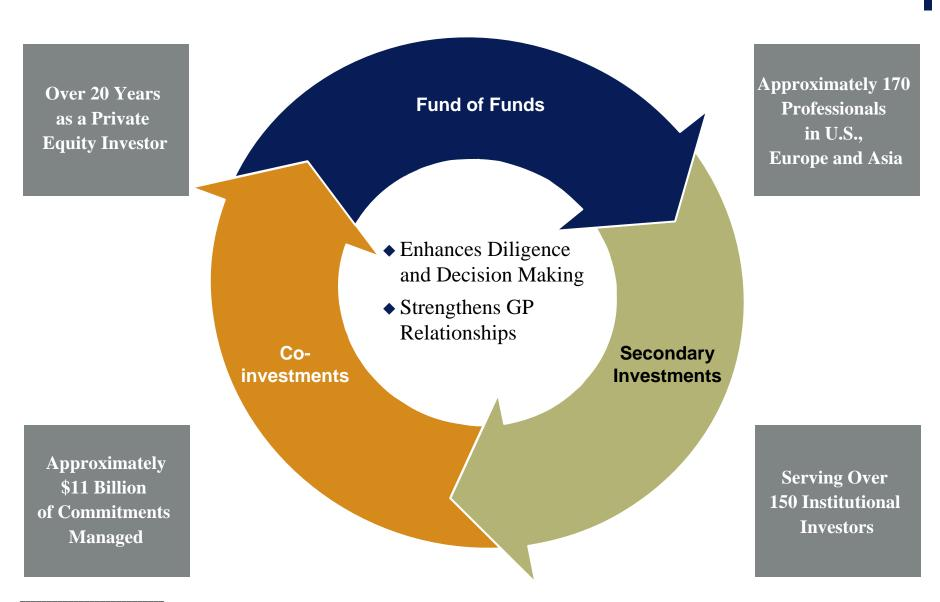
- ◆ ~1,700 employees in U.S., Europe and Asia
- Majority owned and controlled by 230 senior professionals

Neuberger Berman					
Fixed Income	NB Alternatives				
Cash & Short Duration	Private Equity Fund of Funds				
Tax-exempt	Co-investments				
Investment Grade	Secondaries				
	Hedge Fund of Funds				
	Capital Analytics				
	Cash & Short Duration Tax-exempt				

To partner with our clients to achieve their unique investment objectives

Source: Neuberger Berman Group LLC. As of 30 June 2010.

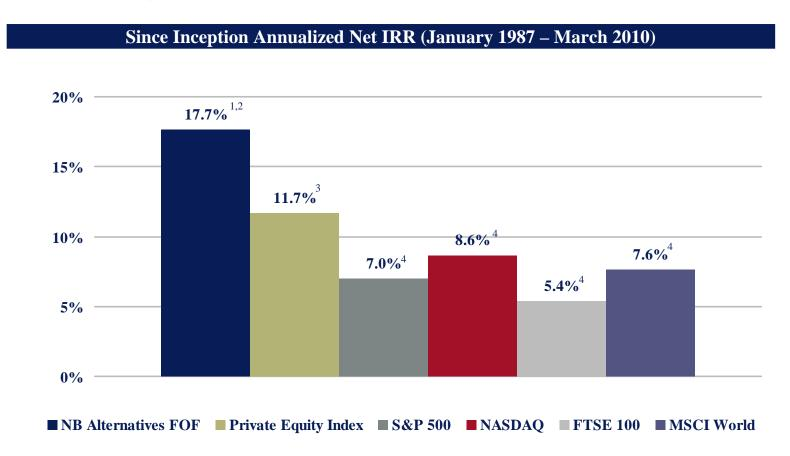
NB Alternatives Fully Integrated Approach



Source: NB Alternatives Advisers LLC. As of 30 June 2010.

Strong Long Term Track Record

Premier private equity Fund of Funds track record



NB Alternatives PE Fund of Funds⁵ annual compounded firm aggregate internal rate of return ("IRR"), net of all fees and expenses

Note: Past performance is not indicative of future results. Refer to the endnotes for certain important information related to the track record.

NB Private Equity Partners

NBPE is a closed-end investment company that invests in an actively managed portfolio of private equity fund investments managed by leading sponsors and direct coinvestments alongside leading sponsors

Company Overview

- ◆ Listed in July 2007 with >53% cash
- NAV development which dramatically outperforms listed private equity fund of funds peer group averages
- ◆ Strongest capital structure of any listed private equity fund of funds (by commitment coverage percentage)
- Ordinary shares trade on both Euronext Amsterdam (NBPE AS) and the LSE (NBPE LN)
- ◆ ZDP shares trade on the LSE & CISX (NBPZ)

Portfolio Overview

- ◆ Broadly diversified private equity portfolio valued at \$561 million as of 31 August 2010
 - 83% fund investments
 - 17% direct co-investments
- ◆ Tactical asset allocation approach with 32% of NAV in special situations / distressed
- ◆ Well positioned in the current market environment
 - 46% of NAV was invested in 2008, 2009 and 2010
- ◆ Actively pursuing new investments in mid-cap buyout, special situations / distressed and secondaries

Investment strategy focused on three disciplines:

Fund of Funds

Secondary Investments

Co-investments

Note: Financial data as of 31 August 2010 (unaudited). Past performance is not indicative of future results.

Driving NBPE Performance

Sourcing & Access to High Quality Deal Flow

◆ NB Alternatives' private equity platform has invested, on average, over \$1 billion a year since 2005 in primary, secondary and coinvestment transactions

Investment Diligence & Selection

◆ NBPE investments are vetted by an experienced and stable team of 50 professionals

NB Private Equity Partners

Global Investment Management Platform

◆ NB Alternatives benefits from market and industry insights from Neuberger Berman's deep team of approximately 140 buy-side research analysts and over 120 portfolio managers

Tactical Asset Allocation

 NBPE proactively positions its portfolio to target the most promising market opportunities

Favorable Competitive Position

NBPE's NAV performance and financial position compare favorably to its peer group in the listed private equity fund of funds sector

- ◆ The total return of NBPE's NAV per share has significantly outperformed the average of the peer group*
 - NBPE ranks first among the peer group for calendar year 2009 and since the global financial crisis (31 March 2009) and second among the peer group since NBPE's inception in July 2007
- ◆ NBPE's commitment coverage continues to be by far the highest among the peer group, providing NBPE with the most capacity to address current market opportunities**

	NAV per Share Total Return			
	Since Inception 25-Jul-2007	Calendar Year 2009	Since Fin. Crisis 31-Mar-2009	Commitment Coverage
NB Private Equity Partners	-4.8%	15.4%	22.2%	158%
Average of Listed Private Equity Fund of Funds Peer Group*	-19.1%	-1.5%	9.6%	49%
Relative Outperformance (+/-)	+14.3%	+16.9%	+12.7%	+109%

Note: Calendar Year 2009 NAV per share total return as of 31 December 2009. Since Inception and Since Financial Crisis NAV per share total returns as of 31 August 2010. Commitment coverage as of 31 August 2010. Past performance is not indicative of future results.

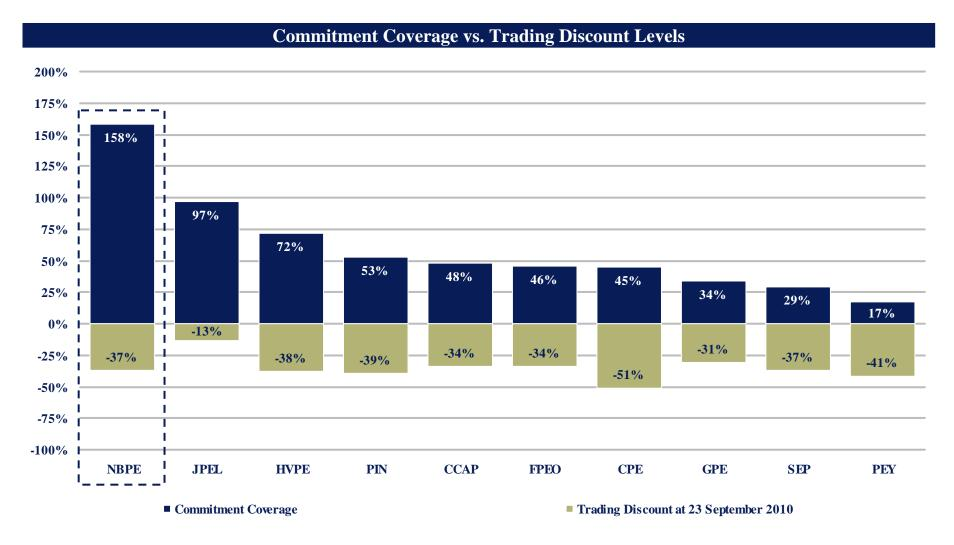
Source: RBS Listed Private Equity Research, RBS Investment Funds Daily List as of 17 September 2010 and company websites.

^{*}The Listed Private Equity Fund of Funds Peer Group is comprised of Castle Private Equity AG, Conversus Capital, L.P., F&C Private Equity Trust plc, Graphite Enterprise Trust plc, HarbourVest Global Private Equity Limited, J.P. Morgan Private Equity Limited, Pantheon International Participations plc, Princess Private Equity Holding Limited and Standard Life European Private Equity Trust plc. The NAV per share total return performance of each member of the peer group is based on the most recently reported NAV per share as of each respective date, including any dividends or cash distributions paid during each respective period (currency adjusted to the U.S. Dollar).

^{**} See the next slide for the commitment coverage of each member of the peer group.

Strong Commitment Coverage

NBPE has the highest commitment coverage compared to its peer group

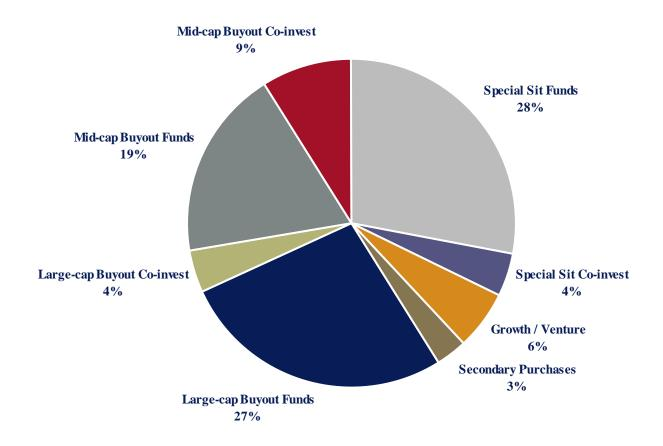


Source: Capital IQ, RBS Listed Private Equity Research and company reports.

Broadly Diversified Private Equity Portfolio

NBPE's private equity portfolio is broadly diversified by asset class and tactically positioned with 32% exposure to special situations / distressed ⁶

Diversification by Asset Class and Investment Type Based on Fair Value



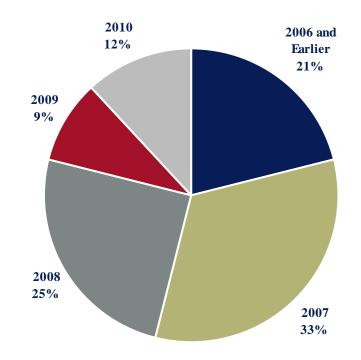
Note: As of 31 August 2010 (unaudited). Refer to the endnotes for certain important information related to this diversification information.

Capital Deployment

Approximately 46% of NBPE's private equity fair value is attributable to investments made during 2008, 2009 and 2010

Private Equity Fair Value by Year of Investment

- ◆ Year of investment is calculated at the portfolio company level and is defined as the date of capital deployment into a particular underlying investment
- This differs from diversification by vintage year as vintage year shows when a fund was formed rather than when the capital was deployed

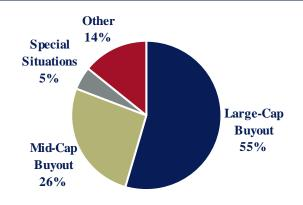


Note: Based on private equity fair value as of 31 August 2010 (unaudited).

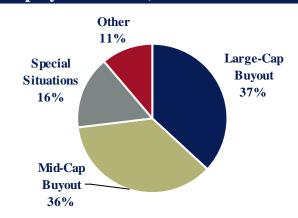
Tactical Approach to Asset Allocation

NBPE has shifted its asset allocation in favor of special situations and mid-cap buyout as a result of our efforts to tactically allocate the portfolio. Over 50% of the fair value that was invested in 2008, 2009 and 2010 was invested in special situations

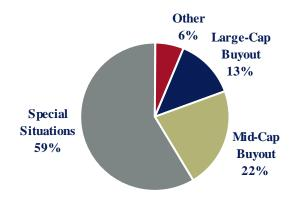




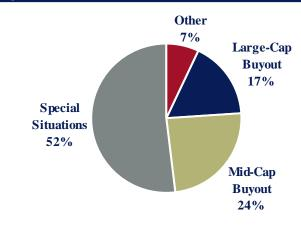
Deployed in 2007 (33% of Fair Value)



Deployed in 2008 (25% of Fair Value)



Deployed in 2009 & YTD 2010 (21% of Fair Value)



Note: Other includes NB Crossroads Fund XVII, Growth / Venture and Secondaries. Based on private equity fair value as of 31 August 2010 (unaudited).

Actively Making New Investments

NBPE completed a number of new investments in the first eight months of 2010, primarily focused on attractive opportunities in special situations, mid-cap buyout and growth equity

Fund Investments

- ◆ NBPE committed an aggregate \$24.5 million to primary and secondary fund investments, including:
- Primary commitments of \$10.0 million each to:
 - Oaktree Opportunities Fund VIII (37.5% called at 31 August 2010), a distressed debt fund
 - Bertram Growth Capital II (0.0% called at 31 August 2010), a growth equity fund focused on the expansion of lower middle market companies
- ◆ An aggregate \$4.5 million of secondary purchases:
 - Interests in two funds managed by Strategic Value Partners, a global alternative investment firm focused on distressed, deep value and turnaround opportunities
 - Remainder of the diversified secondary purchase that was originally announced in 2009

Direct Co-investments

- ◆ NBPE committed an aggregate \$10.0 million to two new special situations co-investments:
 - Second lien debt of SonicWALL, a provider of advanced intelligent network security and data protection solutions
 - PIK preferred shares of Suddenlink Communications, a cable broadband company in the United States
- ◆ NBPE also committed an aggregate \$6.9 million to five new mid-cap buyout co-investments:
 - BakerCorp, a rental services provider of liquid and solid containment, pumping, filtration and shoring equipment
 - Bourland & Leverich Supply Co., a leading distributor of oil country tubular goods to oil and gas companies
 - Fairmount Minerals, a leading producer of high purity sand for a broad range of industrial applications including sandbased proppants for the oil and gas industry
 - Salient Federal Solutions, a federal IT and engineering services company
 - SonicWALL, a provider of advanced intelligent network security and data protection solutions

Note: As of 31 August 2010 (unaudited).

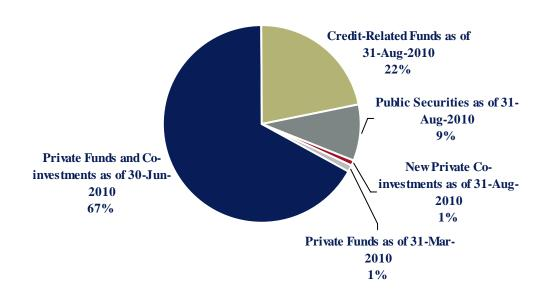
Timely & Transparent Approach to Valuations

NBPE's reported valuations account for all available information and are never more than a month old

Valuation Commentary

- NBPE provides monthly valuation updates and conducts quarterly conference calls for investors and research analysts
- ◆ Approximately 31% of the private equity fair value is marked-to-market on a monthly basis
- Proactive and conservative approach to valuations
 - For 32 investments that are held by multiple sponsors, 17 of which are in the largest 100 company positions, NBPE values each company at the <u>lowest</u> of the sponsors' valuations (with the exception of seven, which are marked at a <u>blended</u> valuation)
 - If NBPE valued all 32 investments at the <u>average</u> of the sponsors' valuations, it would lead to approximately \$2.5 million of additional value, or \$0.05 per share
 - If NBPE valued all 32 investments at the <u>highest</u> of the sponsors' valuations, it would lead to approximately \$9.9 million of additional value, or \$0.19 per share

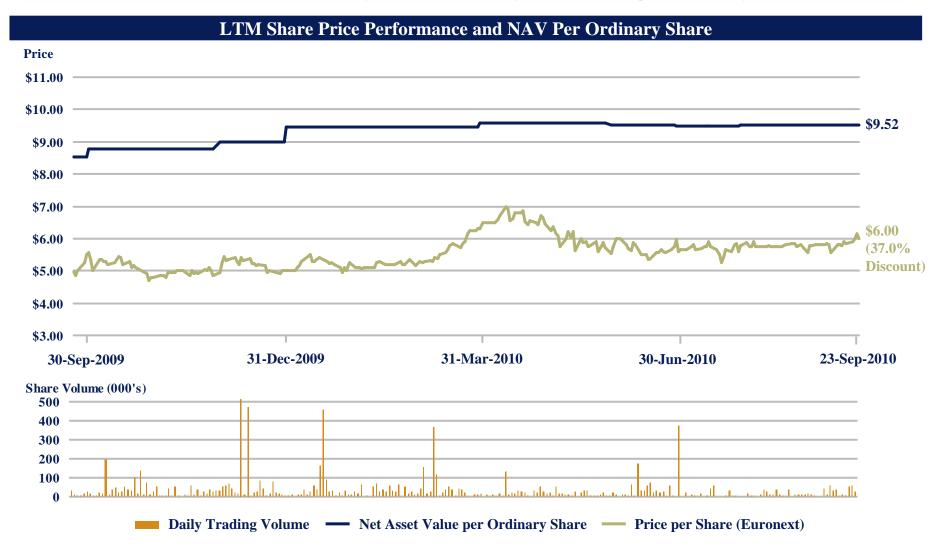
Fair Value by Date of Most Recent Information



Note: As of 31 August 2010 (unaudited).

Share Price and NAV per Ordinary Share

NBPE's NAV per share increased by approximately 12% during the past year



Source: NYSE Euronext, Bloomberg and Oriel Securities. Past performance is not indicative of future results.

Note: Daily Trading Volume includes the combined volume of ordinary shares traded on NYSE Euronext and the London Stock Exchange as well as over-the-counter trades reported via Markit BOAT.

Focus on Shareholder Interests

We continue to focus on the best interests of our shareholders

- ◆ NBPE has repurchased 3.15 million shares, or 5.8% of the total issued Class A ordinary shares
 - Repurchases were accretive to NAV per share by approximately \$0.39 in aggregate
 - NBPE executed accretive share repurchases while certain competitors conducted dilutive rights offerings
- ◆ Dual admission of Class A shares to trading on the Euronext Amsterdam and London Stock Exchange
 - Increased investor appeal
 - Increased market liquidity
 - Increased broker coverage
- ◆ Issuance of ZDP Shares
 - Offers equity investors another method to access NBPE
- We continue to analyze and consider all options available to the Company to enhance shareholder value

Current Investment Strategy

NBPE has actively pursued new investments throughout 2010, and we believe that a number of attractive investment opportunities continue to be accessible in the current market environment

- ♦ With \$86.1 million of excess capital resources, we are well-positioned to capitalize on new investment opportunities
- ◆ We are actively pursuing new investments in secondaries, small to mid-cap buyout and distressed
 - We believe there will be a number of opportunities for small and mid-cap buyout managers to acquire strong businesses at attractive valuations
 - With the large amount of leveraged debt currently outstanding, we continue to believe that experienced distressed investors will generate strong deal flow over the next several years
 - We believe secondary purchases are and will continue to be attractive for the near to medium term as buyers are
 able to purchase quality private equity portfolios at meaningful discounts to reported net asset values

Note: As of 31 August 2010 (unaudited).

Attractive Value Proposition

We believe that NBPE offers a compelling investment opportunity

- ◆ Experienced Investment Manager with a strong long-term track record
- ◆ High quality private equity portfolio
 - Top-tier managers with proven success
 - Robust allocation to special situations / distressed investments
 - Dedicated secondary and co-investment platforms with proprietary access
- Strong financial position with capital available for new investments
 - Cash and available credit facility exceed unfunded private equity commitments by \$86.1 million
 - \$9.5 million of cash and cash equivalents and \$225.0 million of available credit facility
 - Actively seeking to make new investments
- Dual share class with ordinary shares and ZDP shares
 - Ordinary shares admitted to trading on both Euronext Amsterdam and the LSE
 - ZDP shares admitted to trading on the LSE

Note: As of 31 August 2010 (unaudited).



Trading Information

Ordinary Share Information				
Trading Symbol:	NBPE			
Exchanges:	Euronext Amsterdam & London Stock Exchange			
Base Currency:	USD			
Bloomberg:	NBPE NA, NBPE LN			
Reuters:	NBPE.AS, NBPE.L			
ISIN:	GG00B1ZBD492			
COMMON:	030991001			

ZDP Share Information			
Trading Symbol:	NBPE		
Exchanges:	London Stock Exchange & Channel Islands Stock Exchange		
Base Currency:	GBP		
Bloomberg:	NBPEGBP LN		
Reuters:	NBPEO.L		
ISIN:	GG00B4ZXGJ22		
SEDOL:	B4ZXGJ2		
Gross Redemption Yield:	7.30% at issuance		
Share Life:	7.5 years to 31 May 2017		
Final Capital Entitlement:	169.73 pence per share at maturity		

Contact Information

Registered Office:	NB Private Equity Partners Limited P.O. Box 225 Heritage Hall, Le Marchant Street St. Peter Port, Guernsey GY1 4HY Channel Islands Tel: +44.(0).1481.716.000	Corporate Brokers:	Oriel Securities Joe Winkley Tel: +44.20.7710.7600 Royal Bank of Scotland Gary Gould / Stuart Klein Tel: +44.20.7678.0605
Investment Manager:	NB Alternatives Advisers LLC 325 N. Saint Paul Street Suite 4900 Dallas, TX 75201 United States of America	Research Analysts:	Collins Stewart Alan Brierley Email: abrierley@collinsstewart.com J.P. Morgan Cazenove Christopher Brown Email: christopher.brown@cazenove.com
Investor Relations:	Web: www.nbprivateequitypartners.com Email: IR_NBPE@nb.com Tel: +1.214.647.9593		
Media Relations:	Financial Dynamics Rob Bailhache / Nick Henderson Tel: +44.20.7269.7114		Oriel Securities Iain Scouller Email: iain.scouller@orielsecurities.com
			Royal Bank of Scotland Louisa Symington-Mills Email: louisa.symington-mills@rbs.com

Endnotes

- 1. The performance information presented (the "PI") is derived from the financial statements of NB Alternatives primary fund of funds vehicles and managed accounts (each a "Fund Account") and their underlying partnerships. The PI includes Fund Accounts managed by NB Alternatives and its predecessor entities (the "Predecessors"), the oldest of which was founded in 1981. Neuberger Berman and its affiliates are the successor to all of the Predecessors' operational assets, and employ substantially all of their key personnel, and NB Alternatives became either the advisor or sub-advisor to the Fund Accounts previously advised by the Predecessors. Investment decisions for the Fund Accounts are made by the Investment Committee. The Investment Committee currently consists of nine voting members, all of whom served on the Investment Committee of the Predecessors immediately prior to the acquisition by Neuberger Berman. Consequently, NB Alternatives continues to determine its investment advice with respect to Fund Accounts through substantially the same consensus decision-making group that was utilized by the Predecessors.
- 2. The PI presented is based upon the most recent estimates of Fund Account net asset value as of March 31, 2010. The PI is net of NB Alternatives' fees, expenses and carried interest is a composite, does not represent the performance of any one Fund Account, and does not equate with the returns experienced by an investor in any particular Fund Account as a result of differences in the nature, timing and terms of investments. The PI does not include Fund Accounts that focus on secondary private equity investments or co-investments. If secondary and co-investment Fund Accounts were included, the since inception aggregate IRR ending March 31, 2010, net of fees and expenses, is 15.6%. The capital flows between a Fund Account and its investors and the investors' capital account balance on the date of the calculation are utilized to calculate the PI. The PI does not include the performance of recent Fund Accounts that commenced in 2007 or later, as these Fund Accounts are too early in their investment cycle to have meaningful performance information. Certain Fund Accounts included in the PI consist of capital contributed by employees and affiliates and do not have fees, expenses, or carried interest. The PI also includes primary private equity fund commitments made for investment purposes by an internal fund of funds whose sole investors were the Predecessors and their employees, which commitments were selected prior to the acquisition of the Predecessors by current and former members of the Investment Committee. The PI does not include other private equity fund investments made by the Predecessors or Neuberger Berman for strategic purposes.
- 3. Thomson Reuters' U.S. Private Equity Performance Index is based on statistics as of March 31, 2010 published by Thomson Reuters' Private Equity Performance Database analyzing the cash flows and returns for approximately \$982.6 billion to such funds. The Thomson data are compiled from information provided to Thomson by limited partner investors and general partners of such partnerships and are not independently verified by Thomson or NB Alternatives. Returns are net to investors after management fees, expenses and carried interests at the underlying fund level, but, since the data are collected in respect of underlying funds, the index does not reflect the impact on returns of fund of funds level management fees, expenses and carried interests. The Thomson data presented measure performance of the applicable index since January 1, 1987. The investment strategies of the funds included in the Thomson index are in some cases not the same as those in which NB Alternatives' funds and accounts directly or indirectly invested.
- 4. Source: Bloomberg L.P. The Standard & Poor's 500 ("S&P 500") is a basket of 500 widely-held stocks that is weighted by market value. The NASDAQ Composite Index is a market-value weighted index of all common stocks listed on the NASDAQ National Market. The MSCI World Index is a free float-adjusted market capitalization weighted index that is designed to measure the equity market performance of developed markets. As of June 2007 the MSCI World Index consisted of the following 23 developed market country indices: Australia, Austria, Belgium, Canada, Denmark, Finland, France, Germany, Greece, Hong Kong, Ireland, Italy, Japan, Netherlands, New Zealand, Norway, Portugal, Singapore, Spain, Sweden, Switzerland, the United Kingdom, and the United States. The FTSE 100 Index (Financial Times Stock Exchange Index) is a share index of the 100 most highly capitalized UK companies listed on the London Stock Exchange. Returns for the public stock indices are based upon simple market price appreciation of an investment in the index beginning on December 31, 1986. The return is a 93 quarter annualized performance number. Public market returns, other than MSCI World, exclude all dividends including both payment of dividends to an investor in the index and reinvestment of dividends in the index. Public market returns for MSCI World include all dividend payments to an investor in the index and exclude reinvestment of dividends in the index. The foregoing indices are not an indication of our expected returns.
- 5. References to NB Alternatives include the Predecessors, the assets of which are presently owned by NB Alternatives and its affiliated companies.
- 6. The diversification analysis by asset class and investment type is based on the fair value of underlying fund investments and co-investments. Determinations regarding asset class and investment type represent the Investment Manager's estimates. Accordingly, the actual diversification of our investment portfolio and the diversification of our investment portfolio on an ongoing basis may vary from the foregoing information.



Legal Disclaimer

THE CONTENTS OF THIS DOCUMENT AND THE PRESENTATION ARE STRICTLY CONFIDENTIAL AND MAY NOT BE COPIED, DISTRIBUTED, PUBLISHED OR REPRODUCED IN WHOLE OR IN PART, OR DISCLOSED OR DISTRIBUTED BY RECIPIENTS TO ANY OTHER PERSON. ANY RECIPIENT OF THIS DOCUMENT AGREES TO KEEP PERMANENTLY CONFIDENTIAL ALL INFORMATION HEREIN NOT ALREADY IN THE PUBLIC DOMAIN.

This document and the presentation are not for release, publication or distribution (directly or indirectly) in or into the United States, Canada, Australia or Japan or to any "US person" as defined in Regulation S under the United States Securities Act of 1933, as amended (the "Securities Act") or into any other jurisdiction where applicable laws prohibit its release, distribution or publication. It does not constitute an offer of securities for sale anywhere in the world, including in or into the United States, Canada, Australia or Japan. No recipient may distribute, or make available, this document or the presentation (directly or indirectly) to any other person. Recipients of this document and the presentation in jurisdictions should inform themselves about and observe any applicable legal requirements in their jurisdictions. In particular, the distribution of this document and the presentation may in certain jurisdictions be restricted by law. Accordingly, recipients represent that they are able to receive this document and relating presentation without contravention of any applicable legal or regulatory restrictions in the jurisdiction in which they reside or conduct business.

This document and the presentation have been prepared by NB Private Equity Partners Limited ("NBPE") and NB Alternatives Advisers LLC (the "Investment Manager"). No member of the Neuberger Berman Group nor any of their respective directors, officers, employees, advisors, representatives, or other agents makes or has been authorised to make any representation or warranties (express or implied) in relation to NBPE or as to the truth, accuracy or completeness of this document or the presentation, or any other written or oral statement provided. In particular, no representation or warranty is given as to the achievement or reasonableness of, and no reliance should be placed on any projections, targets, estimates or forecasts contained in this document or the presentation and nothing in this document or the presentation is or should be relied on as a promise or representation as to the future. The name "Neuberger Berman" is used interchangeably throughout these materials for a number of entities that are part of, or are associated with, the Neuberger Berman Group and when used in this notice includes all such entities.

This document does not constitute a prospectus or offering memorandum or an offer in respect of any securities and is not intended to provide the basis for any decision in respect of NBPE or other evaluation of any securities of NBPE or any other entity and should not be considered as a recommendation that any investor should subscribe for or purchase any such securities. Neither the issue of this document nor the presentation nor any part of their contents constitutes an offer to sell or invitation to purchase any securities of NBPE or any other entity or any persons holding securities of NBPE and no information set out in this document or the presentation or referred to in other written or oral information is intended to form the basis of any contract of sale, investment decision or any decision to purchase any securities referred to in it.

The information contained in this document is given at the date of its publication (unless otherwise marked) and is subject to updating, revision and amendment. No reliance may be placed for any purpose whatsoever on the information of opinions contained in this document or on its completeness, accuracy or fairness. The contents of this document have not been approved by any competent regulatory or supervisory authority.

This document, any presentation made in conjunction with this document and any accompanying materials (the "Information Materials") are made available for information purposes only. The Information Materials, which are not a prospectus or listing particulars or an admission document, do not contain any representations, do not constitute or form part of any offer or invitation to sell or transfer, or to underwrite, subscribe for or acquire, any shares or other securities, and do not constitute or form any part of any solicitation of any such offer or invitation, nor shall they are or any part of them or the fact of their distribution form the basis of or be relied upon in connection with any contract therefore, and do not constitute a recommendation regarding the securities of NBPE.

Neither NBPE nor Neuberger Berman gives any undertaking to provide the recipient with access to any additional information, or to update this document, the presentation or any additional information, or to correct any inaccuracies in it which may become apparent and the distribution of this document and the presentation shall not be deemed to be any form of commitment on the part of NBPE, the Investment Manager or Neuberger Berman to proceed with any transaction.

The promotion of NBPE and the distribution of this document and the presentation in the United Kingdom is restricted by law. Accordingly, this communication is directed only at (i) persons outside the United Kingdom to whom it is lawful to communicate to, or (ii) persons having professional experience in matters relating to investments who fall within the definition of "investment professionals" in Article 19(5) of the Financial Services and Markets Act 2000 (Financial Promotion) Order 2005 (as amended), or (iii) high net worth companies, unincorporated associations and partnerships and trustees of high value trusts as described in Article 49(2) of the Financial Services and Markets Act 2000 (Financial Promotion) Order 2005 (as amended); provided that in the case of persons falling into categories (ii) or (iii), the communication is only directed at persons who are also "qualified investors" as defined in section 86 of the Financial Services and Markets Act 2000 (each a "Relevant Person"). Any investment or investment activity to which this communication relates is available only to and will be engaged in only with such Relevant Persons. Persons within the United Kingdom who receive this communication (other than persons falling within (ii) and (iii) above) should not rely on or act upon this communication. You represent and agree that you are a Relevant Person.

Legal Disclaimer (Cont'd)

NBPE has not been, and has no intention to be, registered under the U.S. Investment Company Act of 1940, as amended (the "Investment Company Act") and investors will not be entitled to the benefits of that Act. The securities described in this document have not been and will not be registered under the Securities Act. Consequently, such securities may not be offered or sold in the United States or to U.S. persons (as such term is defined in Regulation S under the Securities Act) unless such securities are registered under the Securities Act or an exemption from the registration requirement of the Securities Act is available. No public offering of the securities is being made in the United States.

Prospective investors should take note that any securities may not be acquired by investors using assets of any retirement plan or pension plan that is subject to Part 4 of Subtitle B of Title I of the United States Employee Retirement Income Security Act of 1974, as amended ("ERISA") or section 4975 of the United States Internal Revenue Code of 1986, as amended (the "Code"), entities whose underlying assets are considered to include "plan assets" of any such retirement plan or pension plan, or any governmental plan, church plan, non-U.S. plan or other investor subject to any state, local, non-U.S. or other laws or regulations similar to Title I or ERISA or Section 4975 of the Code or that would have the effect of the regulations issued by the United States Department of Labor set forth at 29 CFR Section 2510.3-101, as modified by section 3(42) of ERISA.

The merits or suitability of any securities must be independently determined by the recipient on the basis of its own investigation and evaluation of NBPE, the Investment Manager, and Neuberger Berman. Any such determination should involve, among other things, an assessment of the legal, tax, accounting, regulatory, financial, credit and other related aspects of the securities. Recipients of this document and the presentation are recommended to seek their own independent legal, tax, financial and other advice and should rely solely on their own judgment, review and analysis in evaluating NBPE, the Investment Manager, and Neuberger Berman, and their business and affairs.

This document and the presentation may contain certain forward-looking statements. Forward-looking statements relate to expectations, beliefs, projections, future plans and strategies, anticipated events or trends and similar expressions concerning matters that are not historical facts. In some cases, forward-looking statements can be indentified by terms such as "anticipate", believe", "could", "estimate", "intend", "may", "plan", "potential", "should", "will", and "would", or the negative of those terms or other comparable terminology. The forward-looking statements are based on NBPE's and/or Neuberger Berman's beliefs, assumptions and expectations of future performance and market developments, taking into account all information currently available. These beliefs, assumptions, and expectations can change as a result of many possible events or factors, not all of which are known or are within NBPE's or Neuberger Berman's control. If a change occurs, NBPE's business, financial condition, liquidity and results of operations may vary materially from those expressed in forward-looking statements. Some of the factors that could cause actual results to vary from those expressed in forward-looking statements, include, but are not limited to: the factors described in this document and the presentation; the rate at which NBPE deploys its capital in investments and achieves expected rates of return; NBPE's and the Investment Manager's ability to execute NBPE's investment strategy, including through the identification of a sufficient number of appropriate investments; the continued of the Investment Manager as manager of NBPE's investments, the continued affiliation with Neuberger Berman of its key investment professionals; NBPE's financial condition and liquidity; changes in the values of or returns on investments that the NBPE makes; changes in financial markets, interest rates or industry, general economic or political conditions; and the general volatility of the capital markets and the market price of NBPE's shares

By their nature, forward-looking statements involve known and unknown risks and uncertainties because they relate to events, and depend on circumstances that may or may not occur in the future. Forward-looking statements are not guarantees of future performance. Any forward-looking statements are only made as at the date of this document and the presentation, and neither NBPE nor the Investment Manager assumes any obligation to update forward-looking statements set forth in this document whether as a result of new information, future events, or otherwise, except as required by law or other applicable regulation. In light of these risks, uncertainties, and assumptions, the events described by any such forward-looking statements might not occur. NBPE qualifies any and all of their forward-looking statements by these cautionary factors. Please keep this cautionary note in mind while reading this document.

By attending the presentation to which this document relates you will be deemed to have represented, warranted and undertaken for the benefit of NBPE, the Investment Manager, Neuberger Berman and others that (a) you are outside of the United States and are an "investment professional" (as defined above), (b) you have read and agree to comply with the contents of this notice, you will keep the information in this document and delivered during any accompanying document and all information about Neuberger Berman confidential, and will not reproduce or distribute, in whole or in part, (directly or indirectly) any such information, until such information has been made publicly available and take all reasonable steps to preserve such confidentiality, and (c) you are permitted, in accordance with applicable laws, to receive such information.

NBPE is established as a closed-end investment company in Guernsey and is registered with the Dutch Authority for the Financial Markets as a collective investment scheme which may offer participations in The Netherlands pursuant to article 2:66 of the Financial Markets Supervision Act (Wet op het financiael toezicht). All investments are subject to risk. Past performance is no guarantee of future returns. Prospective investors are advised to seek expert legal, financial, tax and other professional advice before making any investment decision. The value of investments may fluctuate. Results achieved in the past are no guarantee of future results.

This document is issued by NBPE whose registered address is at Heritage Hall, PO Box 225, Le Marchant Street, St. Peter Port, Guernsey GY1 4HY. NB Alternatives Advisers LLC is a registered investment adviser in the United States. Neuberger Berman is a registered trademark. All rights reserved. © 2010 Neuberger Berman.